

## THE NOVA (EC)

3/4 BEDROOM ~ 1,781/1,877 SQ. FT.







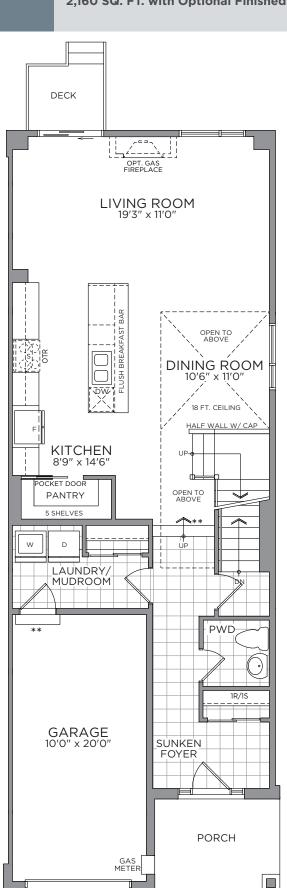
## MODERN TOWNS

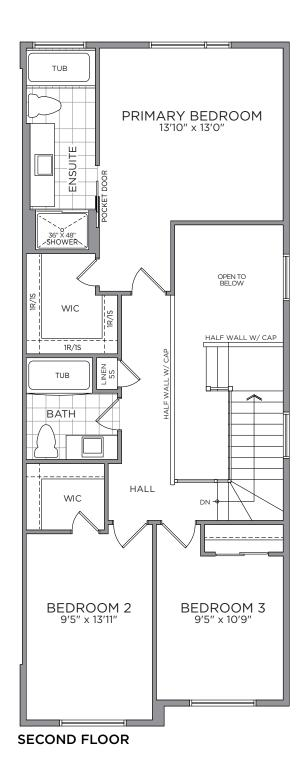
## THE NOVA (EC) ~ 1,781/1,877 SQ. FT.

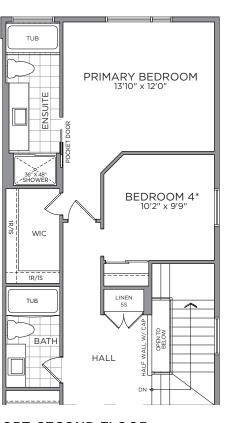
2,160 SQ. FT. with Optional Finished Basement Recreation Room ~ 2,256 SQ. FT. with Optional Second Floor & Finished Basement Recreational Room 2 ~ 2,160 SQ. FT. with Optional Finished Basement Bedroom & Recreational Room 2 ~ 2,256 SQ. FT. with Optional Second Floor & Finished Basement Bedroom & Recreational Room 2



**ELEVATION M** 

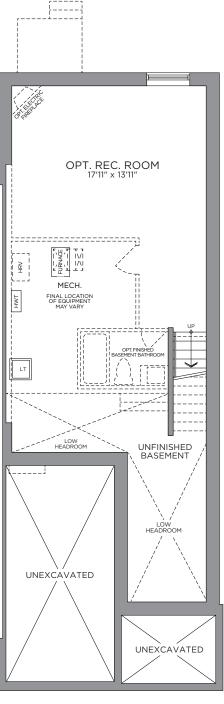




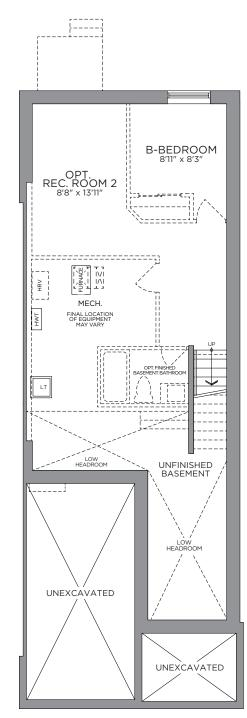


OPT. SECOND FLOOR

\* When selecting "Optional Second Floor Plan" the dining room open to above is closed off for bedroom 4



STANDARD BASEMENT OPT. FINISHED BASEMENT REC. ROOM 379 SQ. FT.



STANDARD BASEMENT OPT. FINISHED BASEMENT BEDROOM & REC. ROOM 2 379 SQ. FT.

Number of ricers to suite final grade