

Designer Finished Homes

THE EVERITT

2,203 SQ. FT. | T24-01 WALK-OUT LOT





Classic in stature and design, The Everitt is a spacious end-unit 2-storey townhome that spans 2,203 sq. ft. and features four bedrooms, large modern kitchen, and open concept Great Room that is ideal for entertaining. It also has an extra recreation room in the basement, and a walkout through patio doors to a lush backyard. With a fine balance of contemporary and traditional designer-selected finishes throughout, The Everitt is a warm and inviting place to call home.



DESIGNER FINISHED HOME

A Designer Finished Home means it's a quick move-in that includes show-stopping features and finishes expertly selected for their timeless beauty. Our award-winning design team hand selected all of the features and finishes boasting a harmonious blend of the finest interior appointments.

MEET THE DESIGNER

BEHIND THE HOME



SHANNON GRANGER eQ Design Studio Manager

A calm colour palette and warm ambiance is achieved here with light greys, white and black for a touch of modern contrast. Leaning into contemporary with traditional accents, you will adore the shaker-style cabinetry and Callacatta marble-like flooring, making you feel right at home.





Designer Finished Homes

THE EVERITT

2,203 SQ. FT. | T24-01 WALK-OUT LOT

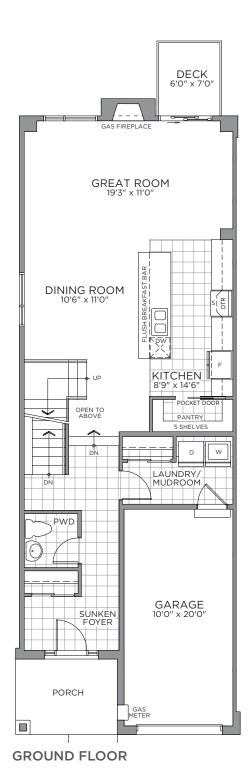


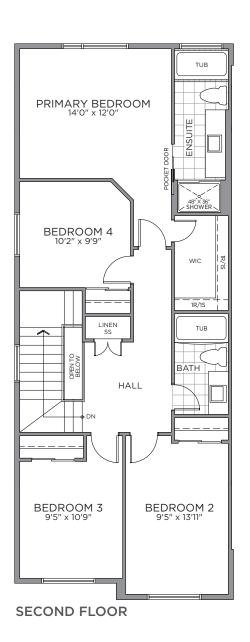
BACK & SIDE ELEVATION

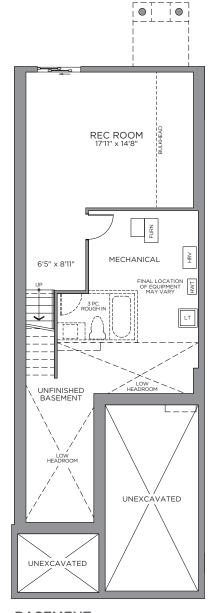
Artist's concept. E.&.O.E.



All drawings are artist's concept and may vary slightly from the final product. Actual usable floorspace may vary from stated area, and square footage has been calculated based on usable living space according to the TARION rules and does not include garage or unfurnished basement areas. Drawings may show optional features which may not be included in the base price. Bulkheads & box outs may be required as chases for plumbing & mechanical. Garage main door location, if applicable, may vary subject to grade. Specifications subject to change without notice. Manufacturers' images are shown and may differ from the final product. E. & O.E. March 2023.







BASEMENT

























INTERIOR DETAILS



1	2	3	4	5	6	7
MAIN ENTRY	THROUGHOUT HOME /	CARPET	INTERIOR	INTERIOR DOOR	TRIM PACKAGE	INTERIOR
TITLE	HARDWOOD FLOORING	STD Beaulieu	PAINT	HARDWARE	Package #5	DOORS
12x24 Euro	Upg. Lauzon Essential	Coronet A4525	Benjamin	Weiser Westley	Baseboard 2828,	Cambridge
Iroc - White	Expert Collection Red	Minotaur Carpet	Moore OC-	Satin Chrome Levers	Casing L3513, Shoe	2 Panel
	Oak 3-1/8" x 3/4"- Caliza	- Overcast	22 - Calm	- Satin Chrome	Mould 4075-9	Smooth

POWDER ROOM



1

FLOORING 12x24 Euro Iroc - White 2

VANITY FAUCET Genta 6702 Black 1-Handle 3

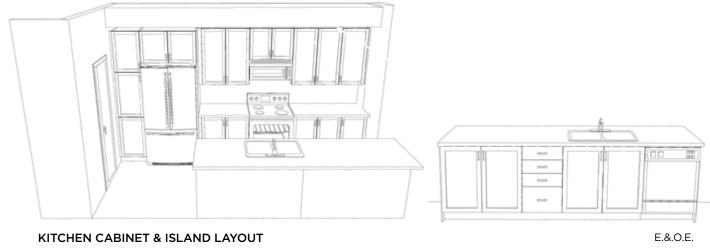
VANITY SINK
Boulevard
Pedestal Single
Hole - White


4

TOILET
ProFlo- Jerrit
2-Pc Single
Flush - White

 \triangleleft

KITCHEN





1









ŀ	HOOD FAN
(3E
Ų	IVM2165SMS
١	4icrowave
H	Hoodfan

KITCHEN SINK
Bristol B1807
Double Bowl
Undermount
Stainless Steel Sink

DOOR PULL Standard Hardware BP250128900 - Black Matte

3

COUNTERTOP Silestone Group 1 - CTK-SG1 - Blanco Maple

4

BACKSPLASH 2.5x8 Centura Art Gloss -Alabaster

5

CABINETRY
Level 1 Thermofoil
Preston Texture White

6

7
KITCHEN
FAUCET
Sleek Spot Resist
Black Single
Hole 1-Handle

PRIMARY ENSUITE 2 4 1 3 5 **ENSUITE LAYOUT** 11 10 LA

1

CABINETRY

Level 1 - Thermofoil Preston - Satin Cosmo 2

COUNTERTOP

Silestone Group 1 -CTK-SG1 - Miami Vena 3

FLOORING

13x13 Calacatta Matte

4

SHOWER/TUB WALL TILE

Ceratec 4x16 Essential Subway Tile - Horizontally Stacked - Bianco

5

DOOR PULL

Std Hardware 4114-1026-P Chrome

6

VANITY FAUCET

Genta 6702BL Black 1-Handle Bath Faucet - Black Matte

BATH ACCESSORIES

Genta Towel & Paper Holder - Black Matte 8

TUB FAUCET

Genta Tub Fixture - Black Matte

9

SHOWER FIXTURE

Genta Shower Fixture - Black Matte | Sink

10

VANITY SINK

ProFlo Undermount

11

TOILET

ProFlo - Jerritt 2pc HE - White

12

SHOWER DOOR

Maax Halo Sliding Door - Chrome

E.&.O.E.

MAIN BATH



CABINETRY	COUN
Level 1 -	Granit
Thermofoil	GSSTI
Preston -	Pearl
Texture White	

1

2 Granite - CTB-GSSTD - Silver

COUNTERTOP | FLOORING 13x13 Jefferson -Light Grey

3

SHOWER/TUB **WALL TILE** Ceratec 4x16 **Essential Subway** Tile - Horizontally Stacked - Bianco

4

DOOR PULL Std Hardware 4114-1026-P Chrome

5

VANITY FAUCET Genta 6702 Chrome 1-Handle Bath Faucet - Chrome

6

SHOWER FIXTURE Genta Shower Fixture -Chrome

7

VANITY SINK ProFlo Undermount Sink

8

TOILET ProFlo -Jerritt 2-pc. HE - White

9

APPLIANCES













WASHER
Whirlpool -
5.4 cu. ft. Top
Load Washer

1

DRYER
Whirlpool - 7.4
cu. ft. Top Load
Electric Dryer

2

HOODFAN
Base Package GE
Over-the-Range
Microwave

3

RANGE
LG - 30"
Electric Smooth
Top Range

4

DISHWASHER LG - 24" Built-In Front Control

5

FRIDGE LG - 36" Counter Depth French Door Fridge

6

Congratulations On Selecting Your New eQ Home!



Melissa Gauthier, Director, Sales & Design



Sign Agreement of Purchase & Sale with your eQ Sales Representative.

Provide deposit cheques or complete EFT form (if applicable)



10-day rescission period starts. Review Agreement of Purchase & Sale with your Solicitor.



Provide Mortgage Pre-Approval from your lender.



Congratulations!
Your new home purchase
is now official and
10-day rescission
period ends.



Receive access to your homeowner portal.

Your New Home Construction Starts



Peter Jury, VP of Construction



Lot Walk. Meet the builder.**



Receive a progress photo from Customer Care.



Roof is on and shingled. Customer Care to send progress photo.



Frame Walk with Customer Care and Construction Representative.**



Walk-through for blinds and window coverings measurements.** 6

Homeowner Orientation (PDI).** Customer Care will walk you through your new home.



Register online for MyHome at Tarion.com.



Submit AVID
Construction Survey.

Welcome Home!



Francesca Jacobs, Customer Care Manager



Occupancy starts.



Submit 30-day Tarion
Warranty if necessary.***



Submit AVID Customer Satisfaction Survey (30 days after taking occupancy).



Closing day.



Election day turnover process begins.



Complete common elements performance audit survey.



Submit 1-year Tarion Warranty starts if necessary.***



Submit 2-year Tarion Warranty starts if necessary.***



3 to 7-year Tarion Warranty starts.*** Here's How We Bring You Home

^{**}This event may be in-person or virtual. If you have opted in to attend this appointment, an eQ Homes representative will contact you to confirm the details. ***See your Tarion Warranty for details.



ALAIN LEGAULT
New Home Sales Consultant

235 L'etang Street, Clarence-Rockland, ON K4K 0K1 TEL: 613-682-0167

EMAIL: alegault@eqhomes.ca



All drawings are artist's concept and may vary slightly from the final product. Actual usable floorspace may vary from stated area, and square footage has been calculated based on usable living space according to the TARION rules and does not include garage or unfurnished basement areas. Drawings may show optional features which may not be included in the base price. Bulkheads & box outs may be required as chases for plumbing & mechanical. Garage main door location, if applicable, may vary subject to grade. In an ongoing review of homeowner's needs, changes may have been incorporated into our "New Home Features" and construction techniques. Specifications subject to change without notice. Manufacturers' images are shown and may differ from the final product. E. & O.E. March 2023.